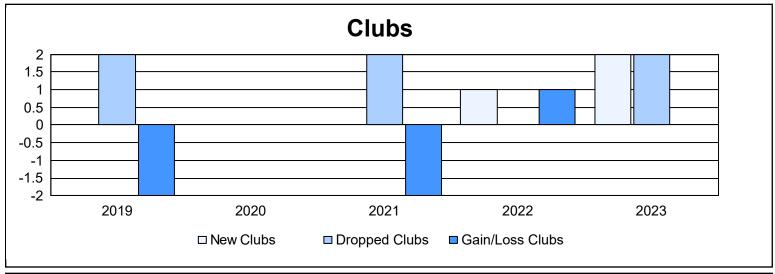
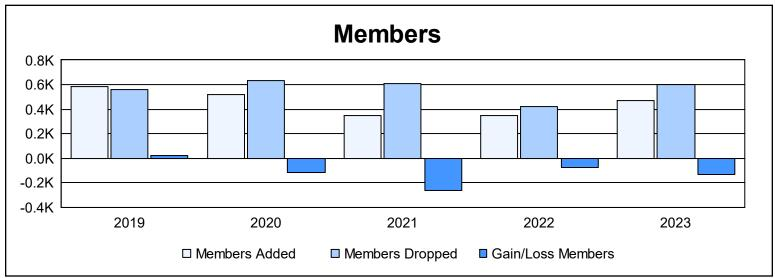
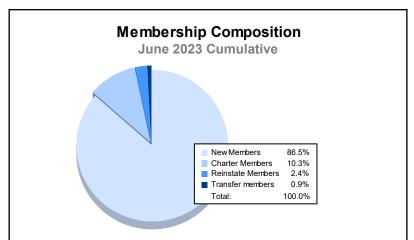
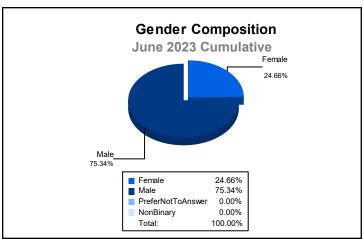
District 354 E As of June 2023 Cumulative

Year	New Clubs	Dropped Clubs	Gain/ Loss Clubs	New Members	Charter Members	Reinstate Members	Transfer Members	Total Member Added	Total Members Dropped	Gain/ Loss Members
2018-2019	0	2	-2	556	2	20	7	585	560	25
2019-2020	0	0	0	485	4	20	9	518	634	-116
2020-2021	0	2	-2	330	1	14	2	347	610	-263
2021-2022	1	0	1	302	26	20	1	349	421	-72
2022-2023	2	2	0	404	48	11	4	467	599	-132
Average	1	1	-1	415	16	17	5	453	565	-112









MBR0065 Page 2 of 2 5/10/2024 0:27:06PM